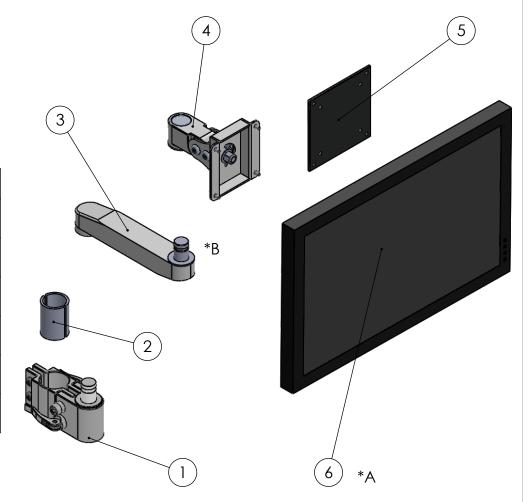


			UNLESS OTHERWISE SPECIFIED:		NAME	DATE				
			DIMENSIONS ARE IN INCHES	DRAWN	SJB	06/21/17				
			TOLERANCES: FRACTIONAL ±	CHECKED			TITLE: 60221P-10-65-B			
			ANGULAR: MACH± BEND ± TWO PLACE DECIMAL ±	ENG APPR.			1 1/2" Pole Clamp with Split Slee			.,
			THREE PLACE DECIMAL ±  INTERPRET GEOMETRIC	MFG APPR.			1 1/2" PC	sleeves		
	_			Q.A.			and 6.5" arm			
PROPRIETARY AND CONFIDENTIAL			TOLERANCING PER:	COMMENTS:						
THE INFORMATION CONTAINED IN THIS DRAWING IS THE SOLE PROPERTY OF <insert company="" here="" name="">. ANY REPRODUCTION IN PART OR AS A WHOLE WITHOUT THE WRITTEN PERMISSION OF <insert company="" here="" name=""> IS PROHIBITED.</insert></insert>			MATERIAL				▲ ∠0001D 10 ∠5 B			REV
	NEXT ASSY	USED ON	FINISH				<b>A</b>   '	002211-10-0	ט-ט	
	APPLI	CATION	DO NOT SCALE DRAWING				SCALE: 1:8	WEIGHT:	SHEET 1 OF	
1								T		

3 2

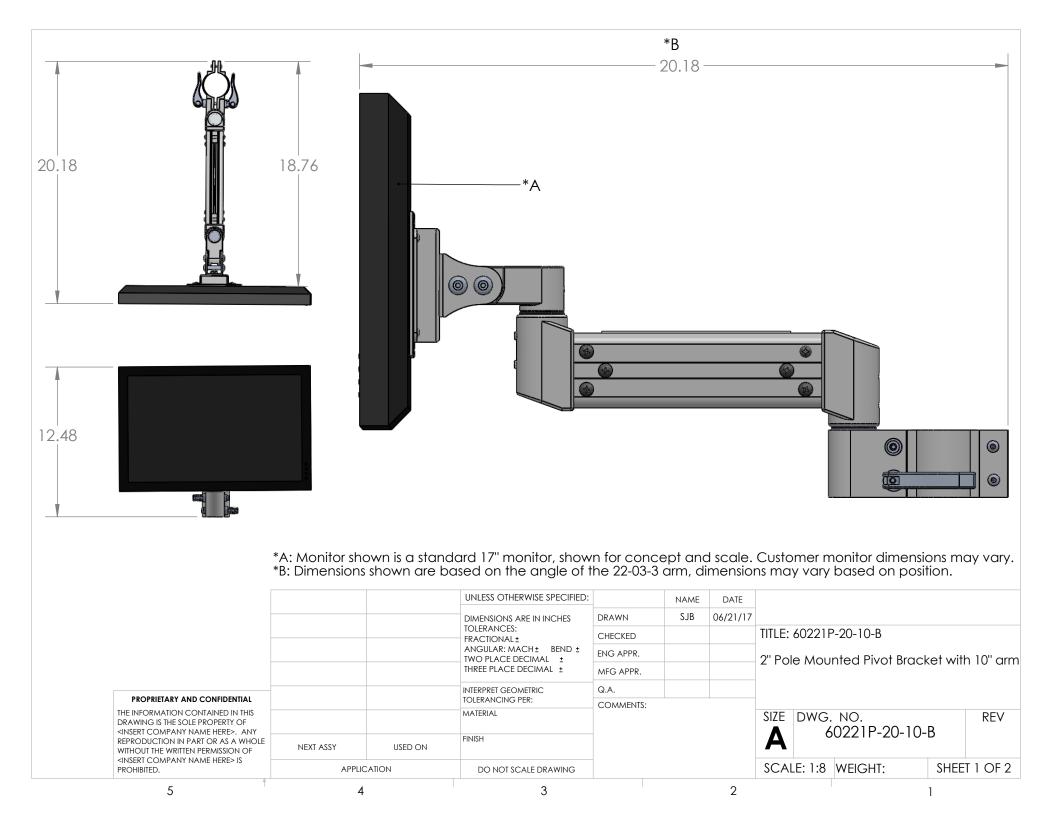
## Drawing #: 60221P-10-65-B Assembly Drawing

ITEM	#60221P-10-65-B Parts	DESCRIPTION	QTY
1	25-42-Q-B	1.5" Pole Clamp	1
2	25-42-SS	Split Sleeves	1
3	22-06-1-B	6.5" Extension Arm	1
4	21-01-B	Pivot Bracket	1
5	21-02-B	Adaptor Plate	1
6	17" MON	17" Monitor (*A)	1



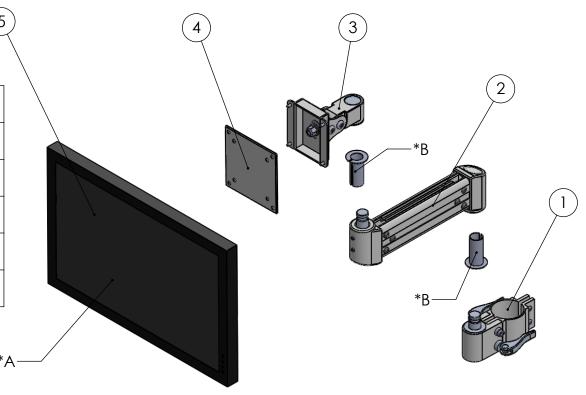
\*A: Monitor NOT included in the assembly. Customer will provide own monitor.
\*B: Do NOT remove plastic ring from arm, arm will not function properly without it.

			UNLESS OTHERWISE SPECIFIED:		NAME	DATE					
			DIMENSIONS ARE IN INCHES	DRAWN	SJB	06/21/17					
			TOLERANCES: FRACTIONAL ±	CHECKED			TITLE: 60221	0221P-10-65-B Assembly Drawing			
			ANGULAR: MACH± BEND ± TWO PLACE DECIMAL ±	ENG APPR.							
PROPRIETARY AND CONFIDENTIAL  THE INFORMATION CONTAINED IN THIS DRAWING IS THE SOLE PROPERTY OF <insert <insert="" a="" any="" as="" company="" heres="" heres.="" in="" is="" name="" of="" or="" part="" permission="" prohibited.<="" reproduction="" td="" the="" whole="" without="" written=""><td></td><td></td><td rowspan="2">INTERPRET GEOMETRIC</td><td>MFG APPR.</td><td></td><td></td><td></td><td></td><td></td><td></td></insert>			INTERPRET GEOMETRIC	MFG APPR.							
				Q.A.			-				
			MATERIAL	COMMENTS.			SIZE DWG	. NO. 30221P-10-6	∩_45_R		
	NEXT ASSY	USED ON	FINISH				<b>A</b> '	JUZZ II - IU-0	ט-ט		
	APPLIC	CATION	DO NOT SCALE DRAWING				SCALE: 1:8	WEIGHT:	SHEE	T 2 OF 2	



Drawing #: 60221P-20-10-B Assembly Drawing

ITEM	#60221P-20-10-B Parts	DESCRIPTION	QTY.
1	25-40-Q-B	Pole Bracket	1
2	22-03-3-B	10" Extension Arm	1
3	21-01-B	Pivot Bracket	1
4	21-02-B	Adaptor Plate	1
5	17" MON	17" Monitor (*A)	1



\*A: Monitor NOT included in the assembly. Customer will provide their own monitor.
\*B: Do NOT remove plastic inserts from the arm, arm will not function properly without them.

			UNLESS OTHERWISE SPECIFIED:		NAME	DATE					
			DIMENSIONS ARE IN INCHES	DRAWN	SJB	06/21/17					
			ANGULAR: MACH± BEND ± TWO PLACE DECIMAL ± THREE PLACE DECIMAL ±  INTERPRET GEOMETRIC TOLERANCING PER-	CHECKED			TITLE: 60221	P-20-10-B Assem	bly Dro	awing	
				ENG APPR.							
PROPRIETARY AND CONFIDENTIAL  THE INFORMATION CONTAINED IN THIS DRAWING IS THE SOLE PROPERTY OF <insert company="" here="" name="">. ANY REPRODUCTION IN PART OR AS A WHOLE WITHOUT THE WRITTEN PERMISSION OF <insert company="" here="" name=""> IS PROHIBITED.</insert></insert>				MFG APPR.							
				Q.A.							
				COMMENTS:							
			MATERIAL				SIZE DWG. NO. 60221P-20-10-B		R	REV	
	NEXT ASSY	USED ON	FINISH						.D		
	APPLIC	CATION	DO NOT SCALE DRAWING				SCALE: 1:8	WEIGHT:	SHEE	T 2 OF 2	